**WAC LIGHTING** 

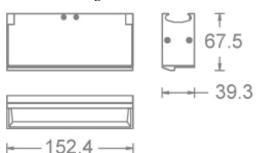
**Linear Luminaires** 

	PROJECT:	TYPE:	
--	----------	-------	--

#### **Product Image**



#### **Line Drawing**



#### **Product Description**

LIGNE PRO embedded linear wall washing lamps, the use of aluminum lamp body, the appearance of simple atmosphere beautiful. Use LED light source, high light efficiency, high display. The original optical system is used to ensure that there is no dark area on the top of the wall, and the wall is washed evenly, and it has a good anti-glare effect. Mainly suitable for public space, commercial, office, display lighting and other lighting applications.

#### **Product Features**

Body Material:	Aluminum alloy die-cast lamp body
• Optical System:	Lens
• Finish:	Electrostatic powder spraying
Adjustable Angle:	/
• Accessories:	As attached
• Certification:	CCC
• IP Rating:	IP20
• Insulation Level:	Class II
• Operating Temperature:	-20°C~40°C

#### **Product Specifications**

Cut-out:	□171mm*52mm
Ceiling Thickness	5mm~25mm
Shielding Angle:	/
LED Type:	High Power LED
Source Lm:	2700K 1331lm; 3000K 1375Lm
	3500K 1430lm; 4000K 1485lm
LED Lifetime:	>50000h-L70 /B10-Ta25 °C (LM-80/TM-21)
CCT/ SDCM:	2700K/3000K/3500K/4000K,Ra90
Color tolerance of	3 SDCM
light source	
• Input:	220V~240V AC / 50Hz
• Dimming:	ON-OFF/0-10V (must be tested for
	compatibility with the project site system
	in advance)
• Net Weight:	0.4Kg without packing

#### **Order Model**

Model	Comment	Power	Driver	Beam	C	СТ	Reflector	Finish
		(W)						
AOR140	<b>WL</b> Wallwash Trimless	<b>11</b> 11W	E ON-OFF	<b>W</b> Wall Wash	27	2700K	<b>B</b> Black	<b>WT</b> White
<b>R</b> Recessed mounting			<b>D</b> 0-10V		30	3000K	<b>W</b> White	
<b>1</b> Series			Dimming		35	3500K		
<b>40</b> Width					40	4000K		

Example: AOR140WL-11EW40BWT


# **WAC LIGHTING**

## **Linear Luminaires**

PROJECT:	TYPE:
ACCESSORY	

Model	Туре	Dimension
		164.9 - 146 - 94
AOR140DL-RC004	4 modules embedded	94

## LIGHT DISTRIBUTION@3000K LUMINAIRE DATA



MODEL: AOR140WL-11EW40BWT

BEAM ANGLE: /

POWER: 11.8W

LUMENS: 669Im

CBCP: /

EFFICACY: 57Im/W

## **WAC LIGHTING**

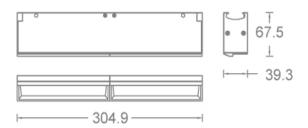
**Linear Luminaires** 

PROJECT: TYPE:	OJECT:	l TYPE: l	
----------------	--------	-----------	--

#### **Product Image**



#### **Line Drawing**



#### **Product Description**

LIGNE PRO embedded linear wall washing lamps, the use of aluminum lamp body, the appearance of simple atmosphere beautiful. Use LED light source, high light efficiency, high display. The original optical system is used to ensure that there is no dark area on the top of the wall, and the wall is washed evenly, and it has a good anti-glare effect. Mainly suitable for public space, commercial, office, display lighting and other lighting applications.

#### **Product Features**

#### • Body Material: Aluminum alloy die-cast lamp body • Optical System: Lens • Finish: Electrostatic powder spraying • Adjustable Angle: • Accessories: As attached • Certification: CCC • IP Rating: IP20 • Insulation Level: Class II • Operating Temperature: -20°C~40°C

#### **Product Specifications**

Cut-out:	□323mm*52mm
Ceiling Thickness	5mm~25mm
Shielding Angle:	/
LED Type:	High Power LED
Source Lm:	2700K 2662lm; 3000K 2750l m
	3500K 2860lm; 4000K 2970lm
LED Lifetime:	>50000h-L70 /B10-Ta25 °C (LM-80/TM-21)
CCT/ SDCM:	2700K/3000K/3500K/4000K, Ra90
Color tolerance of	3 SDCM
light source	
• Input:	220V~240V AC / 50Hz
• Dimming:	ON-OFF/0-10V (must be tested for
	compatibility with the project site system
	in advance)
• Net Weight:	0.72Kg without packing

#### **Order Model**

Model	Comment	Power	Driver	Beam	C	СТ	Reflector	Finish
		(W)						
AOR140	<b>WL</b> Wallwash Trimless	<b>22</b> 22W	E ON-OFF	<b>W</b> Wall Wash	27	2700K	<b>B</b> Black	WT White
R Recessed mounting			<b>D</b> 0-10V		30	3000K	<b>W</b> White	
<b>1</b> Series			Dimming		35	3500K		
<b>40</b> Width					40	4000K		

Example: AOR140WL-11EW40BWT

#### ACCESSORY

WAC Lighting www.waclighting.com (US) www.waclighting.net (International) Headquarters
44 Harbor Park Drive • Port Washington, NY

Phone (516) 515.5000 • Fax (516) 515.5050

WAC Lighting(Shanghai)

14,Lane 299, Bi Sheng Road, Shanghai 201204,China Phone (86.21) 3393.3558 • Fax (86.21) 3362.1598


# **WAC LIGHTING**

**Linear Luminaires** 

	<u></u>	
PROJECT:	TVDE.	
11002011		

Model	Туре	Dimension
AOR140DL-RC008	8 modules embedded	317.4

## LIGHT DISTRIBUTION@3000K LUMINAIRE DATA



MODEL:	AOR140WL-22EW40BWT
BEAM ANGLE:	/
POWER:	23.8W
LUMENS:	1467lm
CBCP:	/
EFFICACY:	62lm/W

## **WAC LIGHTING**

**Linear Luminaires** 

PROJECT:	TYPE:	

#### **Product Image**



#### **Line Drawing**



### **Product Description**

LIGNE PRO embedded linear wall washing lamps, the use of aluminum lamp body, the appearance of simple atmosphere beautiful. Use LED light source, high light efficiency, high display. The original optical system is used to ensure that there is no dark area on the top of the wall, and the wall is washed evenly, and it has a good anti-glare effect. Mainly suitable for public space, commercial, office, display lighting and other lighting applications.

#### **Product Features**

• Body Material:	Aluminum alloy die-cast lamp body
• Optical System:	Lens
• Finish:	Electrostatic powder spraying
• Adjustable Angle:	/
• Accessories:	As attached
• Certification:	CCC
• IP Rating:	IP20
• Insulation Level:	Class II
• Operating Temperature:	-20°C~40°C

#### **Product Specifications**

Cut-out:

Ceiling Thickness	5mm~25mm	
Shielding Angle:	/	
LED Type:	High Power LED	
Source Lm:	2700K 3872lm; 3000K 4000Lm	
	3500K 4160lm; 4000K 4320lm	
LED Lifetime:	>50000h-L70 /B10-Ta25 $^{\circ}$ C (LM-80/TM-21)	
CCT/ SDCM:	2700K/3000K/3500K/4000K,Ra90	
Color tolerance of	3 SDCM	
light source		
• Input:	220V~240V AC / 50Hz	
• Dimming:	ON-OFF/0-10V (must be tested for	
	compatibility with the project site system	
	in advance)	
• Net Weight:	1.05Kg without packing	

□473mm\*52mm

#### **Order Model**

Model	Comment	Power	Driver	Beam	C	СТ	Reflector	Finish
		(W)						
AOR140	<b>WL</b> Wallwash Trimless	<b>32</b> 32W	E ON-OFF	<b>W</b> Wall Wash	27	2700K	<b>B</b> Black	<b>WT</b> White
<b>R</b> Recessed mounting			<b>D</b> 0-10V		30	3000K	<b>W</b> White	
<b>1</b> Series			Dimming		35	3500K		
<b>40</b> Width					40	4000K		

Example: AOR140WL-11EW40BWT


# WAC LIGHTING

## **Linear Luminaires**

PROJECT:	TYPE:	
Attachment		

Model	Туре	Dimension
AOR140DL-RC012	12 modules embedded	464.8

## LIGHT DISTRIBUTION@3000K LUMINAIRE DATA



MODEL: AOR140WL-32EW40BWT BEAM ANGLE: POWER: 35.5W LUMENS: 2300lm CBCP: EFFICACY:

65lm/W